

### DOING MORE TO HELP YOU MANAGE YOUR HEALTHCARE

# How to View, Update, and Share your COVID-19 Vaccine Information

You can view, update, and share your COVID-19 vaccination information quickly, easily, and securely, right from MyChart. The steps are similar on the MyChart mobile app, but you can use a computer if you need to print your credentials.

Access your account by logging into your Montefiore MyChart Mobile app, or if using a laptop or desktop go to <a href="mailto:mychart.montefiore.org">mychart.montefiore.org</a>.

#### MyChart Website



#### MyChart Mobile App



# **How to View your COVID-19 Vaccine Information**

1. Once you are logged into your MyChart account, click on "Menu" and then select "COVID-19".

#### MyChart Website

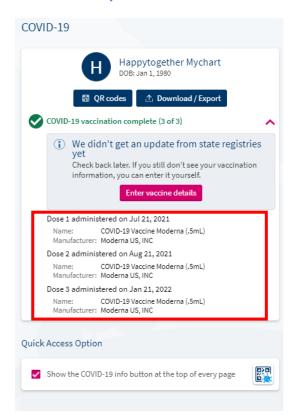


MyChart Mobile App

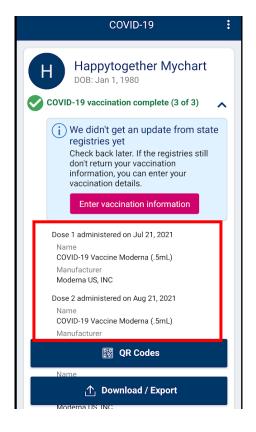


2. After clicking on "COVID-19" on the menu, you will see your vaccination details on file.

MyChart Website



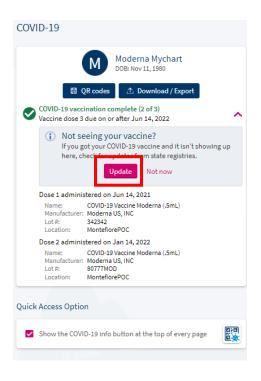
MyChart Mobile App



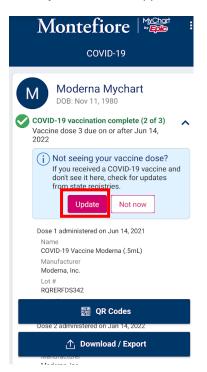
## **How to Update your COVID-19 Vaccine Information**

1. Click "Update", which will query the New York State Immunization Information System (NYSIIS) and Citywide Immunization Registry. Your information will update automatically if there are no errors.

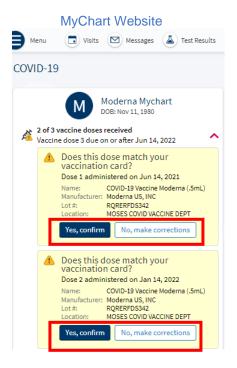
MyChart Website



MyChart Mobile App

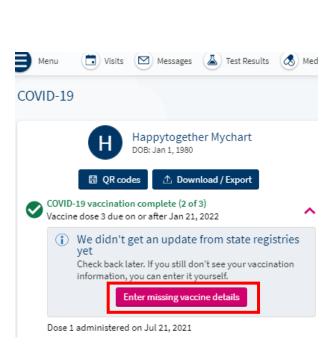


2. If there is a potential error, you can confirm or correct the returned vaccine information.

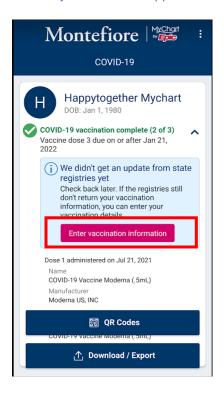


3. If the registry search did not produce any results, or if you would like to manually update your information, click the button to enter your missing vaccine details.

MyChart Website

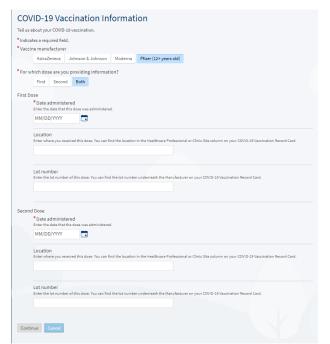


MyChart Mobile App

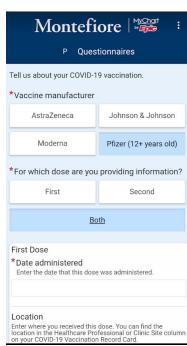


4. Fill out the questionnaire. You will be required to upload photo proof of your vaccine status (eg. Vaccine card). Your provider will review your information at your next visit.

MyChart Website



MyChart Mobile App



How to Share your COVID-19 Vaccine Information using Smart Health Code

SMART Health Cards are paper or digital versions of your clinical information, such as vaccination history or test results. They allow you to keep a copy of your records on hand and easily share this information with others if you choose. A SMART Health Card has a 2D barcode (QR code) that can be securely scanned by certified 3rd party apps. For more information, click <a href="https://smarthealth.cards/en/faq.html">https://smarthealth.cards/en/faq.html</a>.

1. Click on "QR Codes".

COVID-19 Moderna Mychart DOB: Nov 11, 1980 COVID-19 vaccination complete (2 of 3)
Vaccine dose 3 due on or after Jun 14, 2022 i Not seeing your vaccine? If you got your COVID-19 vaccine and it isn't showing up here, check for updates from state registries. Update Not now Dose 1 administered on Jun 14, 2021 Name: COVID-19 Vaccine Moderna (.5mL) Manufacturer: Moderna US, INC Lot #: 342342 Location: MontefiorePOC Dose 2 administered on Jan 14, 2022 COVID-19 Vaccine Moderna (.5mL) Manufacturer: Moderna US, INC Lot #: 80777MOD Location: MontefiorePOC Quick Access Option Show the COVID-19 info button at the top of every page

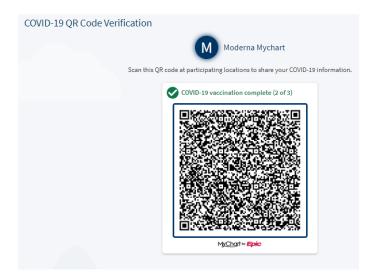
MyChart Website



2. QR Codes will generate.

Note: There may be instances when your vaccination details create two QR Codes.

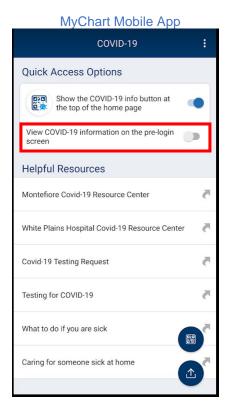




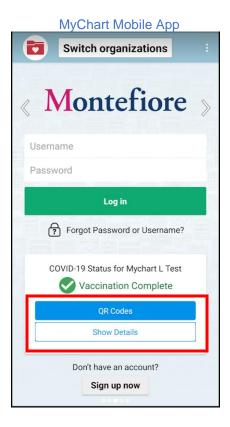
#### MyChart Mobile App



3. To access your vaccine information available easily and quickly without having to log into the MyChart Mobile app, select the "View COVID-19 information on the pre-login screen" toggle in the MyChart Mobile app.

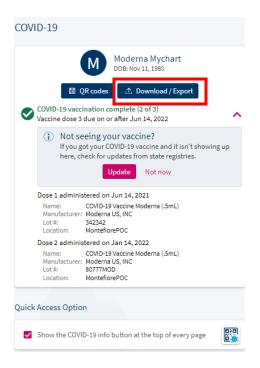


4. Then you can view your QR code or view the details of the vaccine in plain text on the prelogin screen.



5. If you don't have a mobile device or want a physical copy of your QR code, you can click "Download/Export".

### MyChart Website



6. Then click "Download".

### MyChart Website



7. A PDF of your Vaccination Record will print with the Smart Health Card QR code included.



### **QR** Code Verification

Scan this QR code at participating locations to share your COVID-19 vaccination information.



# How to Export your COVID-19 Vaccine Information to a Health Wallet app

Health Wallet apps can securely store your clinical information, such as your vaccine history, from various sources. Montefiore MyChart can export your vaccine information to a Health Wallet app, if you have it installed on your mobile device, easily.

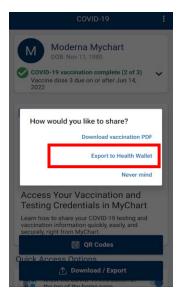
1. Click "Download / Export".

MyChart Mobile App



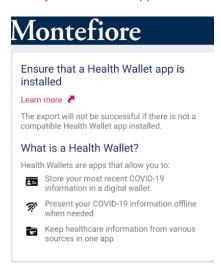
2. Then click "Export to Health Wallet".

MyChart Mobile App



## 3. Ensure that a Health Wallet app is installed.

MyChart Mobile App



# 4. Export to Health Wallet.

MyChart Mobile App

